- PROACTIVE SUPPLY CHAIN

DCN: DBA-PDDS-94

AIRETOS



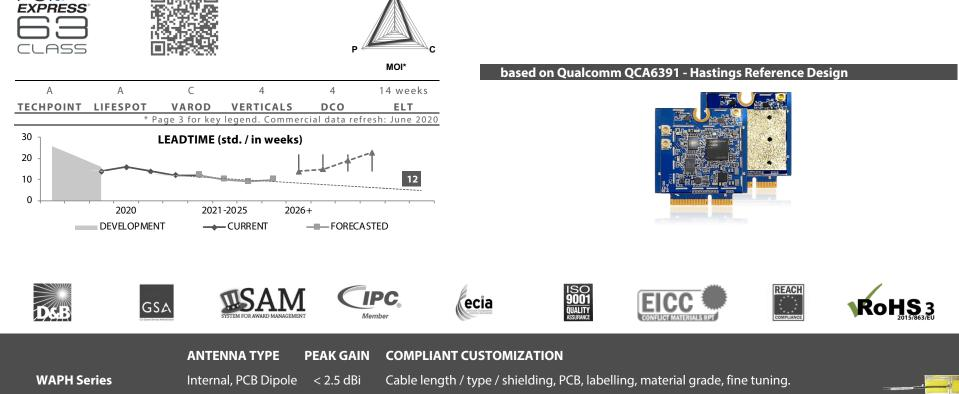
E63 Class, Series W

MPN:

PCI >

AFW-QCA6391-NI1

Industrial Grade 1775 Mbps Module, with Dual-Band Simultaneous 802.11ax ac/abgn WLAN via PCIe and Bluetooth 5.2 via HCI UART plus PCM for LE Audio – M.2 E-key – 3030 NGFF Module





WAFH Series

WAMF Series

WACI Series

WAND & WEAD Series

When indicated: * certified On-Demand © 2020 VOXMICRO ALL RIGHTS RESERVED

† list may vary by domain www.VOXMICRO.coм

< 3 dBi

< 3 dBi

< 5 dBi

Internal, FPC Dipole

Internal, SMT Chip

External, PCB Dipole

Internal, F-Type PIFA < 3 dBi

REGIONAL OFFICES IN: N. AMERICA/U.S.A. – EUROPE/U.K. – ASIA/HONG KONG-TAIWAN

Cable length / type / shielding, PCB, enclosure, identification, material grade, fine tuning.

Cable length / type / shielding, FPC, labelling, material grade, fine tuning.

Chip design, identification, material grade, fine tuning.

Cable length / type / shielding, PIFA design, labelling, material grade, fine tuning.

1/16

- PROACTIVE SUPPLY CHAIN

DCN: 08A-PDDS-94

- GUARANTEED QUALITY DEM / DDM





Revision History

Releases	Date	Notes	Prepared	Approved
Version 1.0	2020-02-28	EVT based	A Chen	LTu
Version 1.1	2020-03-27	Cover page and label: visual corrections. Updated ordering information table.	W.O.	LTu
Version 1.2	2020-05-29	Updated images, block diagram clarification & enhanced power consumption specifications.	W.O.	LTu

* Commercial Key Legend

Indicators that assess the specific product for its position in the technology curve and the supply chain responsiveness it enjoys. They combine an inner-outer view: both from outside factors and from internal corporate and production support.

MOI [Market Orientation	A value calculated from the grading of the factors below. Used as a rule-of-thumb to aid design-in and procurement
Index]	evaluation. MOI depicts the present product affinity to Innovation (I), Customer Empathy (C) and Price Focus (P).

TECHNOLOGY High to Low: Advanced (A), Barring (B), Common (C), Dissolving (D)

AGE Life cycle spot. Early to Late: Agonist (A), Bold (B), Current (C), Distressed (D)

VAROD [Variants On-Demand] Flexibility in creating variants (Rigid to Flexible): Auxiliary (A), Basic (B), Core (C), Deep (D).

VERTICALS Applicability in vertical markets: Specialized to a single market (1), to application in multiple verticals (4).

DCO [Design Cost Orientation] Commodity index related to the cost point for the product's design conception. VALUES: 1 to 4; the higher the number the more cost aware is the core design.

ELT [Effective Lead Time] Adjusted lead-time in weeks. This is a compound value based on the timeframe for the fulfillment of the 90% of unscheduled orders received accounting also for the industrial lead-time and internal inventory buffering. VALUE: number of ELT weeks.

ONSULTATIVE DESIGN-IN	- PROACTIVE SUPPLY CHAIN	- GUARANTEED QUALITY DEM / DDM	
E63 CLASS SERIES W			1
LUJ CLAJJ, JLMLJ W			
<u>AFW-QCA0391-NI1</u>			
		SIMULTANEOUS 802.11AX AC/ABGN WLA	
HCI UART PLUS PCM FOR	<u>LE AUDIO – M.2 E-KEY – 3030 NGFF I</u>	MODULE	1
REVISION HISTORY			2
* COMMERCIAL KEY LEGE	ND		
			Δ
			-
			-
			-
			_
10.1 FRONT (SHIELD) REGUL	ATORY LABEL		
11. ESD Processes			
12. PACKAGING, STORAGE	AND HANDLING		
13. ORDERING INFORMATIO	ON		14
14. NOTICES			
VOXMICRO PROFILE			16

DCN: OBA-PDDS-94

PRODUCT DOCUMENTATION : DEVICE SPECIFICATION : AFW-QCA6391-NI1

- PROACTIVE SUPPLY CHAIN





1. Description

Dual Band Simultaneous 2x2 Wi-Fi 6 NGFF: M.2 E-key modules that offer a full implementation of the Wi-Fi 6 standard (IEEE 802.11ax). The same wireless processor that is part of the FastConnect 6800 and Networking Pro architectures, the QCA6391 Chipset, is he providing the engineering power of this world leading IC Vendor in a compact solder-down module format.

The E63 Class operates a dual MAC for connections up to 1774.5Mbps data rate (2x2+2x2 11ax DBS). The use of OFDMA and MU-MIMO protocols, both in full UL and DL, effectively doubles the throughput performance and delivers up to 50 percent additional range compared to Wi-Fi 5 devices; even in dense networking environments and with multiple concurrent MU-MIMO links running via a single module.

All the advanced features: empower system design with all the actual advanced features of power-management, Target Wakeup Time (TWT), Multi-BSSID and Multi-TID, Spatial Reuse, 8 Stream Sounding, WPA3 including all optional and additional elements of it, seamless antenna sharing with LTE, LTE-U and 5G, offloading traffic for minimal host utilization also at 11ac/ax speeds, low power PCIe (w/L1 sub-state) interface, integrated close-loop power detector and more. All the wireless modes are supported, also at mixed concurrency (i.e. STA+SAP).

Separate Bluetooth 5.2 on-board: full clock-cycle BT management on an independent antenna chain with all the latest features of BT5.2 and more, like: BLE long range, Enhanced Attributes, LE Audio & Power, Isochronous Channels, dual eSCO and dual A2DP stream-split, ACL support for A2DP true stereo, aptX Adaptive R2 over TWS+, Super Wideband (SWB) Codec, SWB over TWS+, QHS (QC Advanced Channel Coding).

CoB+adaptation, antenna and grade: other than in M.2 E-key form-factor, the E63B (<u>Series B</u>) CoB core is available for direct SMT and also on carriers to M.2 B-Key (<u>Series F</u>) and miniPCle (<u>Series X</u>). Integration options include choice of antenna connector and operating temperature.

2. Top Features



- True Industial Grade (-40 ~ +85°C), fully feature Wi-Fi 6 CoB-based module with flexible antenna configurations
- Dual Band Simultaneous (DBS) with dual MAC, 2.4Ghz + 5 Ghz wireless connection up to 1775Mbps that supports DL and UL MU-MIMO
- Separate antenna for fully independent Bluetooth 5.2 on-board, with Enhanced Attributes, LE Audio & Power and Isochronous Channels
- Full external FEM design with enhanced range, energy and Tx power accuracy; 24dBm aggregate output for WLAN and 19dBm for BT

- PROACTIVE SUPPLY CHAIN

DCN: 08A-PDDS-94

- GUARANTEED QUALITY DEM / DDM





3. Specifications

	Chipset	Qualcomm QCA	A6391
SOLUTION DESIGN	Standard	IEEE 802.11ax W	/i-Fi 6 plus Bluetooth 5.2 Combo, full backwards compatibility to previous standards
DESIGN	Industrial Reference	Based on Qualc	omm Atheros Hastings reference design
APPEARANCE	Communications Interface	M.2 (NGFF) E-Ke WLAN: BT:	ey edge connector: via PCI Express Standard 2.1 host I/O via HCI UART and I2S (Virtual-USB mapping at SW level); PCM and I2C are available
	Form Factor	Slotted, Sockete	ed, 3030-type (30mm x 32mm) [CoB soldered on carrier]
ANTENNA	Configuration	WLAN: BT:	Two Streams (2 chains), 2x2, 2 Connectors, MU-MIMO One Stream (1 chain), 1x1, 1 Connector
	Туре	Three on-board	U.Fl. connector receptables
	Frequency Band	WLAN:	2.4 GHz ISM Bands 2.412-2.472 GHz, 2.484 GHz 5.15-5.25 GHz (FCC UNII-low band) for US/Canada, Japan and Europe 5.25-5.35 GHz (FCC UNII- middle band) for US/Canada and Europe 5.47-5.725 GHz for Europe 5.725-5.825 GHz (FCC UNII-high band) for US/Canada
		BT:	2402MHz~2480MHz
	Data Transfer Rates	WLAN:	802.11ax: Up to 1774.5Mbps (dynamic) 802.11ac: Up to 867Mbps (dynamic) 802.11n: Up to 300Mbps (dynamic) 802.11a/g: Up to 54Mbps (dynamic) 802.11b: Up to 11Mbps (dynamic)
WIRELESS PARAMETERS		BT:	GFSK at 1Mbp π/4-DQPSK at 2Mpbs 8DPSK at 3Mpbs
	Media Access Control	CSMA/CA with	ACK
	Channel	2.4GHz: 1-13 (14 5GHz: 36-64, 10	4 only for Japan) 0-165
	Channel Spacing	5MHz, 10MHz, 2	20 MHz, 40Mhz selectable for 2.4Ghz band. 80Mhz is also available for the 5Ghz band.
	Spreading / Modulation	WLAN:	802.11ax: OFDMA (BPSK, adds 1024-QAM on MCS10 and MCS11) 802.11ac/g/n: OFDM (BPSK, DSSS-OFDM, QPSK,16-QAM,64-QAM, 256-QAM), MRC, STBC, LDPC, ML Demodulation 802.11b: CCK (11, 5.5Mbps), DQPSK (2Mbps), BPSK (1Mbps)
		BT:	GFSK, π/4-DQPSK, 8DPSK

5/16

	N : DEVICE SPECIFICATION : A				IRETOS	
CONSULTATIVE DESIGN-I	IN - PROACTIV	E SUPPLY CHAIN	- GUARANTEED QUALITY			
	RF Output Power	calculated as the s BT: (Class 2 Mode) +2	19.5 dBm at MCS0 17.5 dBm at MCS0 16.5 dBm at MCS0 t single RF chain output pc			er can be
WIRELESS PARAMETERS	RF Receive Sensitivity (Typical, 1x1 chain)	802.11b 802.11g 802.11a 802.11n/ax 2.4G V/HT20 802.11n/ax 2.4G V/HT40 802.11ax 2.4G VHT20 802.11ax 2.4G VHT40 802.11n/ac/ax 5G V/HT40 802.11ax 5G V/HT20 802.11ax 5G V/HT40 802.11ax 5G V/HT40 802.11ax 5G V/HT80 BT: BER < 0.1% (Anritsu 885	11M less than 91 dBm 54M less than 77 dBm 54M less than 77 dBm MCS7 less than 77 dBm MCS9 less than 73.5 dBm MCS9 less than 71.5 dBm MCS9 less than 68 dBm, M MCS7 less than 74.5 dBm MCS9 less than 70 dBm, M MCS9 less than 68 dBm, M	, MCS11 less than 64 dBm ACS11 less than 62 dBm ACS11 less than 64 dBm ACS11 less than 64 dBm	95 dBm at MCS0 92.5 dBm at MCS0 94.5 dBm at MCS0 92 dBm at MCS0 95 dBm at MCS0 92.5 dBm at MCS0 85 dBm at MCS0 85 dBm at MCS0 85 dBm at MCS0	
	Operating Range	Open Space: ~300 m; Indo (Coverage vary according t	or: :~100 m	nd topography)		
	Wireless Security	WEP 64-bit and 128-bit end WPA/WPA2/WPA3 UL/DL (<i>·</i> ·			
MODALITIES	Infrastructure, AP/STA, Client, Bridge, Mixed-mode, P2P/Ad-hoc					
SAFETY & REGULATORY	Compliant with FCC, CE RE Compliant with RoHS3.	D, ISED, Japan TELEC and mo	re.			
	IEEE WLAN Network	802.11ax, 802.11ac, 802.11 802.11u, 802.11v and 802.1		1a, 802.11d, 802.11e, 802.1	1h, 802.11i, 802.11k, 802.1	lr,
PROTOCOLS	Other Standards					
	Industry Standards					

- PROACTIVE SUPPLY CHAIN

DCN: 08A-PDDS-94





HOST SYSTEM REQUIREMENTS	Operating System	Android/Linux Closed Source, Android/Linux Open Source, Qualcomm Embedded Platform, Windows, MacOS								
	Operating Temperature	-40° ~ +85 ° Celsius	-40° ~ +85 ° Celsius							
	Storage Temperature	-50° ~ +135° Celsius								
ENVIRONMENT	Operating Humidity	10%~90% non-cor	10%~90% non-condensing							
	Storage Humidity	5%~90% non-conc	lensing							
	I/O Voltage	3.3V +/-5%								
ELECTRICAL	Power Consumption	 Power cor continuou Real-life a 	at VHT40, MCS9 at HE40, MCS11	re statistical maxii	mums in test syst	em setups which	ch are placed ir	1		
MECHANICAL	Dimensions	30mm x 32mm x 3.	.06 mm (with shield	ing)						
	Weight	6.2 g								
	Packing style	ESD Sleeves in Cart	ton Bulk Package (O	ptional Tray or Re	el Packaging)					
PACKAGING	Package Contents	Module only								



Electrical Characteristics 4.

Absolute Maximum Ratings 4.1

SYMBOL	PARAMETER	MAX. RATING	UNIT
V _{dd33}	Maximum range of I/O supply voltage	3.135~3.465	V
RFin	Maximum RF input (reference to 50 Ω)	+10	dBm
T _{store}	Storage temperature	-50~135	°C

4.2 **GPIO Interface Characteristics**

See related detailed Pin Mapping and Application Notes documents.

- PROACTIVE SUPPLY CHAIN

DCN: OBA-PDDS-94

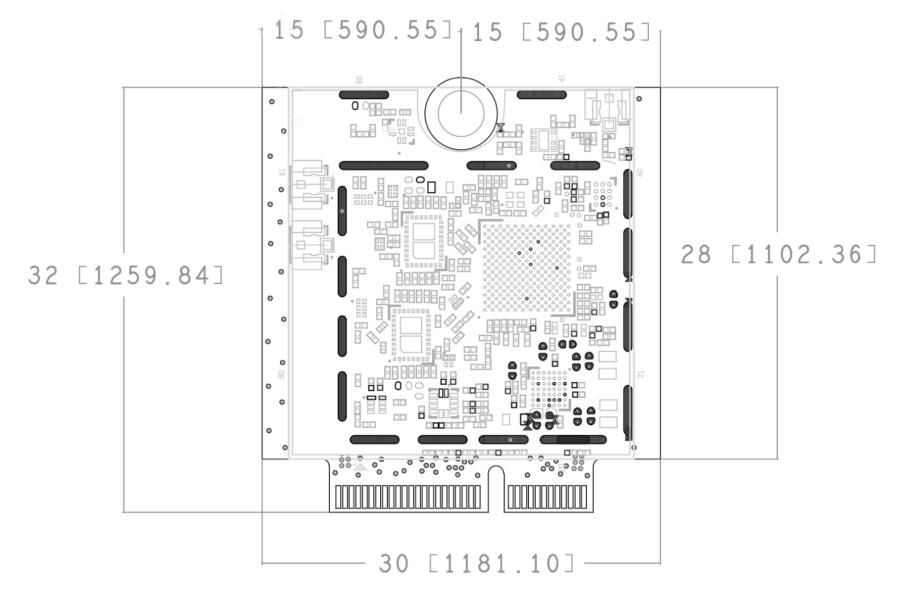
- GUARANTEED QUALITY DEM / DDM





5. Mechanical Drawing

Mechanical drawing in millimetres (mm) and in thousandths of an inch (mil), showing the module's component and shield side (top view):



- PROACTIVE SUPPLY CHAIN

DCN: 08A-PDDS-94

- GUARANTEED QUALITY DEM / DDM





6. Connector Pin-out definitions

PIN NO.	DEFINITION
PIN 2	3.3V
PIN 4	3.3V
PIN 6	WL_LED_3P3
PIN 8	BT_PCM_CLK
PIN 10	BT_PCM_SYNC
PIN 12	BT_PCM_OUT
PIN 14	BT_PCM_IN
PIN 16	LED2
PIN 20	UART_Wake_HOST
PIN 22	BT_UART_TXD
PIN 32	BT_UART_RXD
PIN 34	BT_UART_RTS
PIN 36	BT_UART_CTS
PIN 44	WAKE_BT
PIN 46	LTE_COEX_TXD
PIN 48	LTE_COEX_RXD
PIN 50	SUSCLK
PIN 52	PERST0_L
PIN 54	W_DISABLE2_L
PIN 56	W_DISABLE1_L
PIN 58	DBG_UART_TXD
PIN 60	DBG_UART_RXD
PIN 62	LAA_TX_EN
PIN 64	WL_TX_EN
PIN 72	3.3V
PIN 74	3.3V

PIN NO.	DEFINITION
PIN 35	HST_PCIe_RXP
PIN 37	HST_PCIe_RXN
PIN 41	HST_PCIe_TXP
PIN 43	HST_PCIe_TXN
PIN 47	HST_PCIe_REFCLKP
PIN 49	HST_PCIe_REFCLKN
PIN 53	CLKREQ0_L
PIN 55	PEWAKE0_L

PIN NO.	DEFINITION
1	GND
7	GND
18	GND
33	GND
39	GND
45	GND
51	GND
57	GND
63	GND
69	GND
75	GND

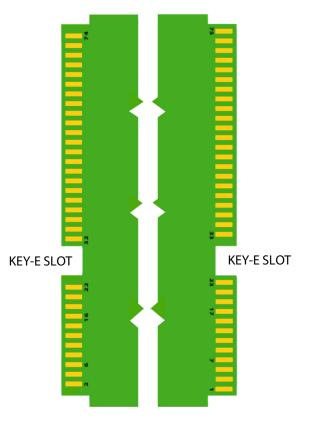
INTERFACE TYPE	BUS SIGNALING	STANDARD
	PCIe	PCle 2.1
NGFF Edge Connector	HCI UART	3.2Mbps
	PCM/I2S/I2C	

*Physical Layer Form-Factor follows standard PCIe definitions. Depiction, with pin guidance of the edg connector pads, below:

MODULE'S BOTTOM SIDE

MODULE'S TOP (EMI SHIELD) SIDE

10/16



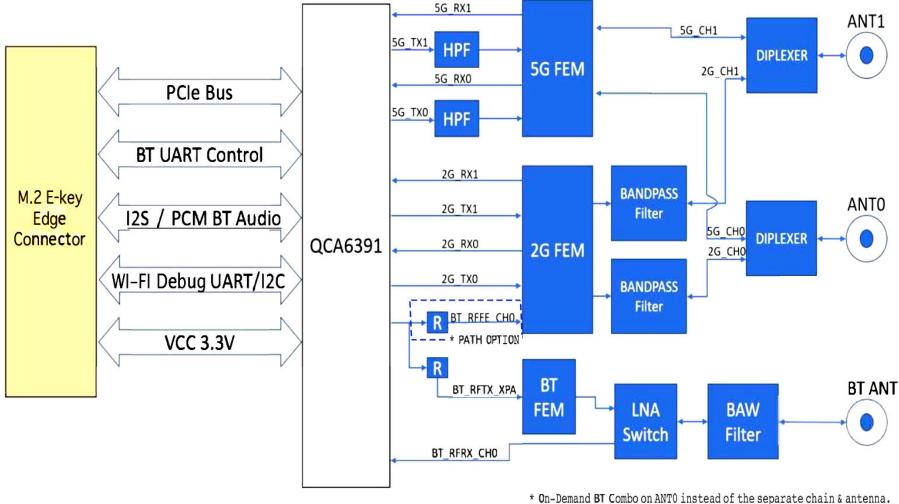
*Pin/Contact Numbers not appearing in the above table are either reserved or unused.

- PROACTIVE SUPPLY CHAIN

DCN: D8A-PDDS-94







* Un-Demand BI Compo on ANTO Instead of the separate chain & antenn

8. Environmental Performance Qualification

At the time of writing this document, throughput test at controlled thermal conditions are to be scheduled. Any related enquiries can be addressed to your sales / account manager.

- PROACTIVE SUPPLY CHAIN

DCN: 08A-PDDS-94

- GUARANTEED QUALITY DEM / DDM





9. Standard Domain Code & Identification

The Regulatory Domain pre-programmed as standard is 0x6A [wide open world mode]. Other regulatory domain codes can be pre-

programmed on-request at production level. Standard identifiers are based on the Qualcomm reference design:

	VENDOR ID (VID)	SUBSYSTEM VENDOR ID (SVID)	DEVICE ID (DID)	SUBSYSTEM ID (SSID)
STANDARD WLAN	0x17CB	0x17CB	1x01	0x40

10. Product Label

10.1 Front (Shield) Regulatory Label

Standard label is shown here with applicable marking, including some regulatory domain identifiers:

- FCC (USA), ISED (Canada), CE RED (Europe), Japan and EU Safety & Environmental.
- Wireless LAN NIC MAC ID label (human legible and barcode).
- Serial Number label (human legible and barcode) plus Variant Number



10.2 On-Demand Labelling

Labels and product support materials can be flexibly tailored to OEM/ODM customer's requirements to support practices, target domains and specific markets.

11. ESD Processes

The AFW-QCA6391 constitutes a sensitive electronic device and caution is required when handling it. ESD handling, shipment and storage notices apply. Also see the general Notices Section included in this document.

© 2020 VOXMICRO ALL RIGHTS RESERVED

- PROACTIVE SUPPLY CHAIN

DCN: 08A-PDDS-94

- GUARANTEED QUALITY DEM / DDM







DO NOT OPEN OR HANDLE EXCEPT AT A STATIC-FREE WORKSTATION



DO NOT SHIP OR STORE NEAR STRONG ELECTROSTATIC, ELECTROMAGNETIC OR RADIOACTIVE FIELDS

12. Packaging, Storage and Handling

ESD Sleeve, Inner Box & Outer Carton level standard packing schematic for retail samples*, follows. Packaging in matrix tray is TBC.

* Packaging modality and artwork can flexibly follow OEM/ODM customer requirements. ** The Packaging modality and the selection of its materials is made with environmental responsibility and commitment to resource preservation. Please reuse and recycle where possible.



	MODULE IN ESD SLEEVE	INNER BOX KIT (K)	MASTER CARTON (M)
CONTENT (UNITS)	1	60	960
INVENTORY SKU	AFW-QCA6391-NI1	AFW-QCA6391-NI1-K	AFW-QCA6391-NI1-M
UPC	812069021625	812069021632	812069021649
OUTER DIMENSIONS	70 x 60 x 3.5 mm	204 x 165 x 65 mm	430 x 350 x 285 mm
GROSS WEIGHT	6.2 gr	390 gr	6.200 gr
PICK & PACK METHOD	Padded envelope or carton box depending on quantity. Padded & separated.	In outer carton packaging.	As-is.
PACKAGING COMPLIANCE **	ANSI/ESD S20.20, IEC 61340-5-1, RoHS3	RoHS3	RoHS3
MOISTURE SENSITIVITY LEVEL (MSL)	IPC/JEDEC J-STD-020: MSL2	IPC/JEDEC J-STD-020: MSL1	IPC/JEDEC J-STD-020: MSL1
HTS CODE (HS)	8517.62	8517.62	8517.62
COUNTRY OF ORIGIN (COO)	158 - Taiwan	158 - Taiwan	158 - Taiwan
NAFTA / ECCN	On request	On request	On request

- PROACTIVE SUPPLY CHAIN

DCN: 08A-PDDS-94

- GUARANTEED QUALITY DEM / DDM





13. Ordering Information

E63W Series public variant products and related ordering information:

	ORDERING P/N	VARIANT ID	DESCRIPTION
			- Standard product
STANDARD PRODUCT, U.FL CONNECTORS, RETAIL PACK	AFW-QCA6391-NX1	-/A/01	- Standard sampling packaging
			- U.FL / IPEX connectors on-board
INDUSTRIAL PRODUCT, U.FL CONNECTORS, RETAIL PACK	AFW-QCA6391-NI1	-/B/02	- Standard product
			- Standard sampling packaging THIS
			- U.FL / IPEX connectors on-board PRODUCT
			- Industrial operating temperature
	AFW-QCA6391-NX4	-/C/03	- Standard product
STANDARD PRODUCT, MHF4 CONNECTORS, RETAIL PACK			- Standard sampling packaging
			- MHF4 connectors on-board
	AFW-QCA6391-NI4	-/D/04	- Standard product
			- Standard sampling packaging
INDUSTRIAL PRODUCT, MHF4 CONNECTORS, RETAIL PACK			- MHF4 connectors on-board
			- Industrial operating temperature

Same CoB design (Series B) on alternative carrier form-factors are available: M.2 B-Key (Series F) and miniPCle (Series X).





14. Notices

STORAGE: The product shall be stored, and the package shall remain closed according to storage environmental conditions noted within this datasheet. - The product shall be stored in non-corrosive gas (Cl2, NH3, SO2, Nox, etc.). - No excess mechanical shock shall be applied including, but not limited to, sticking the packing materials by sharp object and dropping the product, in order to avoid damaging the packing materials. **SHELVE LIFE:** Products left more than two years after reception need to have their specifications confirmed prior to use.

HANDLING: Care in handling or transporting products is required as excessive stress or mechanical shock may break products. – Cracks or damages on products' terminals may lead to changes in their characteristics. Products are not to be touched with bare hands as this may result in electrostatic damage. - Application of static electricity or overvoltage may cause defect in the product or deterioration of its reliability, and caution must be taken against exposure to any static electricity generated by electrified items such as workbenches, soldering irons, tools, carrying containers, etc.

LAND PATTERN & DIMENSIONS: All ground terminals should be connected to the ground patterns. Furthermore, the ground pattern should be provided between IN and OUT terminals. Please refer to the specifications for standard land dimensions.

MECCHANICAL PLACEMENT: When mounting products connected to other components, products may be stressed and broken by uneven forces. To prevent such damages, compliance with specifications for the tools and interfaces being used is required.

CLEANING: As this Product is Moisture Sensitive, no cleaning is permitted.

OPERATIONAL EVNIRONMENTAL CONDITIONS: Products are designed to work as part of electronic compositions under normal environmental conditions (ambient temperature, humidity and pressure). Operation under the following circumstances may damage the products and leakage of electricity and abnormal temperature may occur:

In an atmosphere containing corrosive gasses (Cl2, NH3, SOx, NOx) or combustible / volatile gases - Dusty places – Places of direct sunlight - Water splashing zones - Humid places where water condenses - Freezing places

In the instance of potential operation in such environments, consult with AIRETOS before actual use. Application of static electricity or excessive voltage while assembling and measuring is discouraged as it might be a cause of degradation or destruction.

INPUT POWER CAPACITY: Products shall be used in the input power capacity specified in this datasheet. If components are to be used beyond the documented input power capacity range, prior consultation with VOXMICRO is advised.

LIMITATION OF APPLICATIONS: The product is designed and manufactured for consumer application only and is not available for any application listed below which requires significanly high reliability for the prevention of defects that may directly cause damage to the third party's life, body or property.

- Aircraft equipment - Aerospace equipment - Undersea equipment - Power plant control equipment - Medical equipment - Transportation equipment (vehicles, trains, ships, etc.) - Traffic signal equipment - Disaster prevention / crime prevention equipment - Data-processing equipment - Application of similar complexity and/ or reliability requirements to the applications listed in the above.

If the product is to be used in equipment or electric circuit that requires high safety or reliability function / performances, sufficient reliability evaluation check for safety shall be performed prior to commercial shipment and consideration for the installation of a protective circuit at customer's design stage is strongly recommended. Please provide and appropriate fail-safe function on the customer's product to prevent any damages that may be caused by the abnormal function or the failure of our product.

QUALITY CONTROL: Testing and quality control is applied to the extent VOXMICRO deems necessary. Unless mandated by government requirements, VOXMICRO does not necessarily test all parameters of each product.

LIFECYCLE: Please note that VOXMICRO may discontinue the manufacture of products, due to reasons such as end of supply of materials and/or components from our suppliers.

CONFORMITY: Please make sure that your product has been evaluated and confirmed against your specifications when the AIRETOS product is mounted to your product. Please conduct validation and verification of the products in actual condition of mounting and operating environment before commercial shipment of the equipment. All the items and parameters in this product specification have been prescribed on the premise that our product is used for the purpose, under the condition and in the environment agreed upon between you and us. You are requested not to use our product deviating from such agreement. We consider it not appropriate to include other terms and conditions for transaction warranty in product specifications, drawings or other technical documents. Therefore, even if your original part of this product specification includes such terms and conditions as warranty clause, product liability clause, or intellectual property infringement liability clause, we are not able to accept such terms and conditions in this product specification unless they are based on the governmental regulation or what we have agreed otherwise in a separate contact. We would like to suggest that you propose to discuss them under negotiation of contract.

DISCLAIMER: Please note that the only warranty that provides regarding the products is its conformance to the specifications provided herein. Accordingly, VOXMICRO shall not be responsible for any defects in products or equipment incorporating such products, which are caused under the conditions other than those specification.

VOXMICRO HEREBY DISCLAIMS ALL OTHER WARRANTIES REGARDING THE PRODUCTS, EXPRESS OR IMPLIED, INCLUDING WITHOUT LIMITATION ANY WARRANTY OF FITNESS FOR A PARTICULAR PURPOSE, THAT THEY ARE DEFECT-FREE, OR AGAINST INFRINGEMENT OF INTELLECTUAL PROPERTY RIGHTS. YOU AGREE TO INDEMNIFY AND DEFEND VOXMICRO AND ITS AFFILIATES AGAINST ALL CLAIMS, DAMAGES, COSTS, AND EXPENSES THAT MAY BE INCURRED, INCLUDING WITHOUT LIMITATION, ATTORNEY FEES AND COSTS, DUE TO THE USE OF PRODUCTS.

VOXMICRO's liability under this warranty shall be limited to products that are returned during the warranty period to the address designated by VOXMICRO and that are determined by VOXMICRO not to conform to such warranty. If VOXMICRO elects to repair or replace such products, AIRETOS shall have reasonable time to repair such products or provide replacements. Repaired products shall be warranted for the remainder of the original warranty period. Replaced products shall be warranted for a new full warranty period.

For avoidance of doubt, VOXMICRO shall not be liable for any defects that are caused by neglect, misuse or mistreatment by an entity other than VOXMICRO including improper installation or testing, or for any products that have been altered or modified in any way by an entity other than VOXMICRO. Moreover, VOXMICRO shall not be liable for any defects that result from your or third party's design, specifications or instructions for such products.

- PROACTIVE SUPPLY CHAIN

- CONSULTATIVE DESIGN-IN

DCN: 08A-PDDS-94





VOXMICRO PROFILE

Distributed Locations & Customer-Centric Operations



© 2020 VOXMICRO ALL RIGHTS RESERVED

INNOVATION R&D

WWW.VOXMICRO.com

ENGINEERING

EXPERIENCE

MODULE MARKET

Regional Offices in: N. America/U.S.A. – Europe/U.K. – Asia/Hong Kong-Taiwan

CUSTOMERS

16/16

EXTERNAL INVESTMENTS